

MONTHLY MEMBERSHIP PROGRESS REPORT

District 8 L

Results as of: 08/31/2017

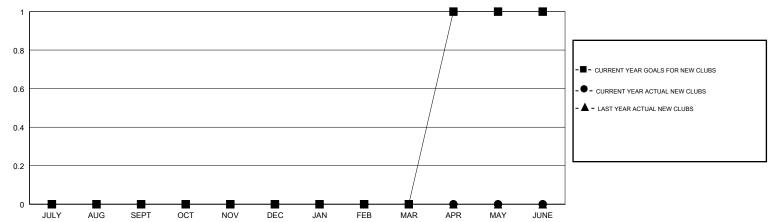


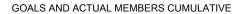
LOCATION LOUISIANA

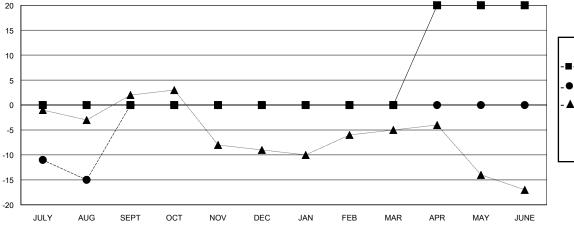
GMT CA

Clubs				Members			
RESULTS FOR 2017-2018				RESULTS FOR 2017-2018			
QUARTER	NEW CLUB GOAL	NEW CLUBS	DROPPED CLUBS	QUARTER	MEMBER GROWTH NET GOAL	MEMBER GROWTH ACTUAL	DROPPED MEMBERS ACTUAL (including transfers)
JULY/AUG/SEPT	0	0	0	JULY/AUG/SEPT	0	9	24
OCT/NOV/DEC	0	0	0	OCT/NOV/DEC	0	0	0
JAN/FEB/MAR	0	0	0	JAN/FEB/MAR	0	0	0
APR/MAY/JUNE	1	0	0	APR/MAY/JUNE	20	0	0

GOALS AND ACTUAL NEW CLUBS CUMULATIVE







-■- MEMBER GROWTH NET GOAL	
- ● - MEMBER GROWTH ACTUAL	
- ▲ - LAST YEAR MEMBERSHIP ACTUAL	

DROPPED CLUBS: 0	
DROPPED MEMBERS	
DECEASED	2
CLUB CANCELLED	0
OTHER	22
TOTAL	24

8 CLUBS OF 22 ADDED 1 OR MORE	GENDER DISTRIBUTION		
NEW MEMBERS	MALE FEMALE	615 (73.13%) 226 (26.87%)	
	Women Percentage Fiscal Year Goal: 30%		

CLICK HERE FOR CUMULATIVE
MEMBERSHIP DATA

TOTAL FAMILY UNIT MEMBERS 108

FAMILY MEMBERS PAYING HALF 55

DUES